

NY Clerk Licensing Versions 7.10.24 Release Guide



Table of Contents

No table of contents entries found.

Contents

New Features	3
Vitals Modules	3
NYS DOH Marriage Forms Revision Date-01/2023	3
Marriage- Addition of One Day Officiant License	4

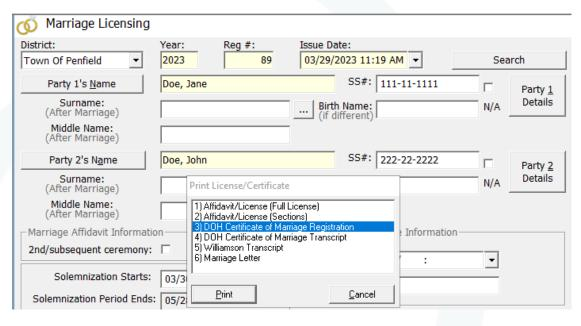


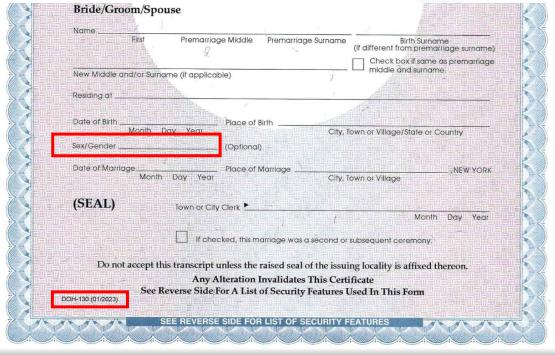
New Features

Vitals Modules

NYS DOH Marriage Forms Revision Date-01/2023

New Marriage Certificates and Transcript revisions were released in January of 2023. The system now prints onto these new forms which include the addition of the Gender field.







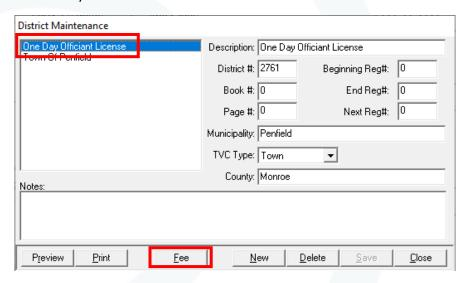
Marriage- Addition of One Day Officiant License

With the passing of NYS legislation S.739A/A.6300A, individuals can now purchase a One Day Officiant license to officiate marriages. A new option called "One Day Officiant" has been added to the Vitals tab in the Marriage module to track the necessary information and to print the one day officiant license.

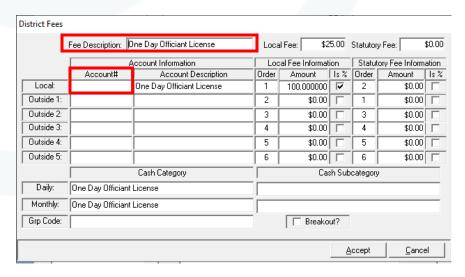
Configuration of One Day Officiant Fee Account

The local account # configured for the Marriage License Fee will be carried over to the One Day Officiant License Fee. It is recommended to verify this account # and make any adjustments that are necessary prior to utilizing this feature.

- 1. Navigate to Tools > Lookup files > District Maintenance
- 2. Select the One Day Officiant License District and then click the Fee button.



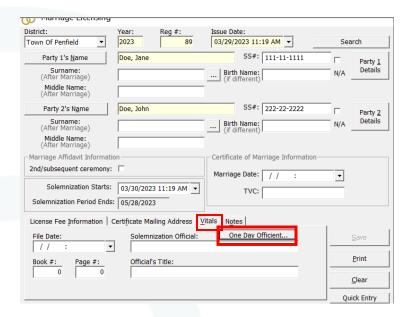
3. Verify the Account # for the One Day Officiant License Fee.





Entering a 1 Day Officiant License

To enter a One Day Officiant License you must first enter or search for an existing marriage license record. Click on the Vitals tab and then click the One Day Officiant button.



Complete the form that appears and then click Save, you will be prompted to print the record upon save and then can complete the payment information. The One Day Officiant License can be reprinted after the initial save from this screen along with the ability to void the license and payment.

